NOTES:

1. MATERIAL: .010 THICK BRASS

#4 TEMPER (FULL HARD)

PER ETCO METAL CODÉ 00010.

2. MATERIAL: .010 THICK PRETINNED BRASS #4 TEMPER (FULL HARD)
PER ETCO METAL CODE 01022.
3. PARTS MAY BE COATED WITH A LIGHT FILM OF

LUBRICATION USED IN THE MANUFACTURING PROCESS.

4. INSERTION/WITHDRAWAL FORCES ARE INDICATED

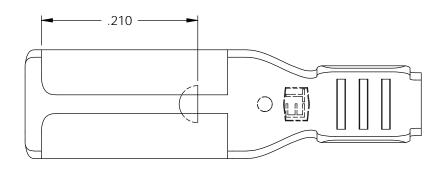
ON THE QUALITY INSPECTION PLAN.

5. ACCEPTED NEMA STANDARD MALE: .020 X .110.

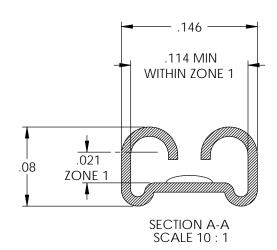
6. WIRE RANGE: #18-#22 AWG.

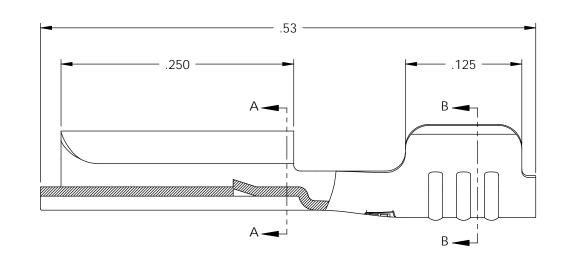
P/C	DESCRIPTION	MAT'L
07176	D52A-STOP-HB	NOTE 1

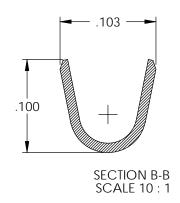
Rev.	Description of Change/ SCN	V# Date
1	REDRAWN ON SOLIDWO NO CHANGES SC ORG.ENG.DWG.DATE: 7	J 8-23-06
2	SCN# 140204 SC	J 7-18-07

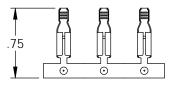


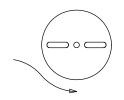




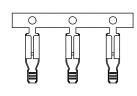












DIRECTION TOWARD APPLICATOR, EARS UP, TO THE FRONT

## **UNCONTROLLED COPY**



INCHES: .XX - ±.030  $.XXX - \pm .015$ ANGLES: ±5°

TOOL NO.
0096

**ETCO** 

DO NOT SCALE DWG. ETCO Incorporated Engineered Products 25 Bellows Street Warwick, RI 02888 Phone: (401) 467-2400 Fax: (401) 467-9230 www.ETCO.com

Chk'd/App'd By:

.110 FEMALE DISCONNECT Drawn By: S.JOHNSON Date: 8-23-06 Scale: Size

Dwg. No.:

D52A-STOP cust

10X

DIRECTION EXITING TOOL, EARS UP, TO THE BACK

THIS PRINT IS THE PROPERTY OF ETCO INCORPORATED. NO PART OF THIS DESIGN MAY BE USED IN ANY WAY WITHOUT WRITTEN CONSENT FROM ETCO INCORPORATED.